

Contract Compliance Services Performance Report

Presenters: Regina M. Flores, Contract Compliance Manager

January 21, 2020



Contract Compliance Services to provide updates on contractor and vendor compliance for the following program areas:

- Historically Underutilized Business (HUB)
- Communities In Need (COIN)
- Student Engagement

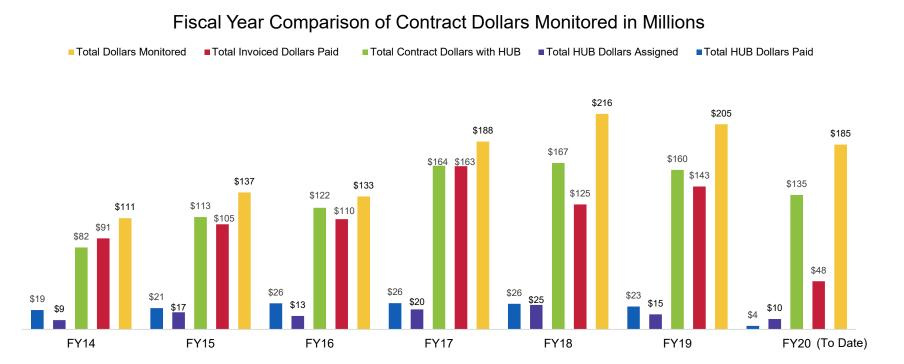


HUB Fiscal Year 2019 Recap

- FY19 reconciliation, 236 contracts monitored
- \$159 million dollars monitored with a HUB assignment
- Dollars monitored decreased from prior fiscal year
- \$23 million dollars paid to HUB firms to date
- Disadvantaged Business Enterprise (DBE) status is the majority certification represented among HUB firms



Fiscal Year Comparison



FY20 HUB Contract Category Overview

Design \$21 Textbooks \$45 Professional Services \$182 Student Development \$325 Construction \$644 Janitorial \$750 Nutrition \$1,250 **Temporary Staffing** \$1,535 Title I \$3,101 Transportation \$3,469 \$0 \$500 \$1.000 \$1,500 \$2.000 \$2.500 \$3.000 \$3.500 \$4.000

FY20 HUB Contract Dollars Overview in Thousands

Thousands



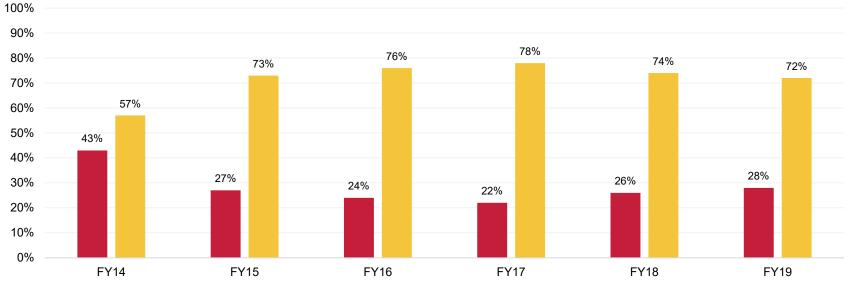
Communities In Need (COIN)

- District's annual goal: 25%
- FY19 COIN performance to date: 27%
- FY19 experienced a 14% increase of COIN participation assignment
- COIN participants comprise 15% of total workforce
- 320 project hours average by participant
- 13 skilled trades represented at varying classification levels
- Pre-apprentice training piloting at participating schools



General Construction Project Workforce Hours

Percent of Completed Workforce Hours

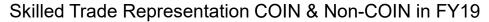


Non-COIN COIN



Skilled Trade Ranking

Steamfitter- Pre-Apprentice Subforeman-Apprentice Sheet-Metal- Apprentice Steamfitter- Apprentice **Roofer- Apprentice Construction Wireman-Apprentice Glazier-Apprentice HVAC- Pre-Apprentice HVAC-** Apprentice **Plumber-Apprentice** Painter- Apprentice Laborer- Apprentice **Equipment Operator - Apprentice Electrical Apprentice** 0 5 10 15 20 25 30 35 40 45 50 Non-COIN Female Non-COIN Male COIN Female COIN Male





Student Engagement

- Student Employment: Continue to build upon the top four development areas of focus for student participants which include: self-reliance skills, inter-personal skills, transferrable skills and specialist skills
 - 162 contracts assigned employment requirements, 14% increase from prior fiscal year
 - Student employment average assignment 160 hours
 - 229 student internship opportunities provided during FY19
 - \$1,800 average paid internship assignment
 - School-based project-based learning pilot outcomes
 - Increased school-based partnerships

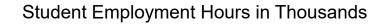
Student Employment Performance Overview

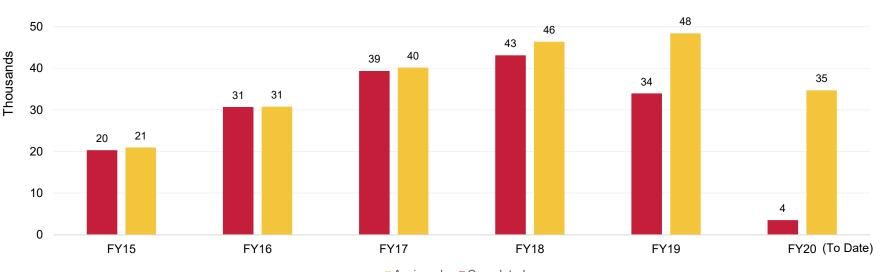
Student Wages Earned in Thousands





Student Employment Performance Overview Cont.



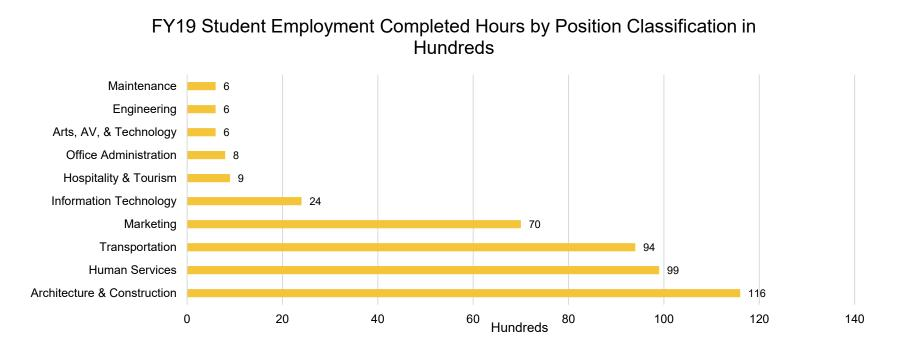


Assigned Completed



60

Student Employment Position Classification





Student Engagement Cont.

- Career Education
 - Engage students from K-12 in a variety of approved classroom activities, field trips, job-shadowing, career-coaching, and jobreadiness training.
 - Increased outreach to career champions
 - Support efforts throughout the district where volunteers are needed by industry
 - Contract hours assigned decreased slightly
 - Professional Service contracts continue to possess majority of hour assignments



Career Education Performance Overview

25 22 22 20 20 18 17 16 Hundreds 15 15 12 11 10 5 2 0 **FY16 FY17 FY19 FY18** FY20(To Date)

Career Education Hours in Hundreds

Completed Required





- Participation opportunity within City of Milwaukee disparity study
- Exploration of an MPS disparity study as a future budget consideration
- Facilitate COIN focus group session
- Host 4th Annual Business Symposium
- Review annual goals for HUB and COIN



Thank you!