



MILWAUKEE **PUBLIC SCHOOLS** 

# M-Cubed College Connections **Evaluation**

November 2024

Eduardo Galván **Interim Superintendent** 



## M-Cubed College Connections Evaluation

#### Presenters

Dr. John Hill Director of College and Career Readiness

> Matthew Zellmer Planning Assistant College and Career Readiness

Dr. Yasmine Al Abdul Raheem Research Specialist Research, Assessment, and Data

Student Presenter

Nialys Suarez UWM Student

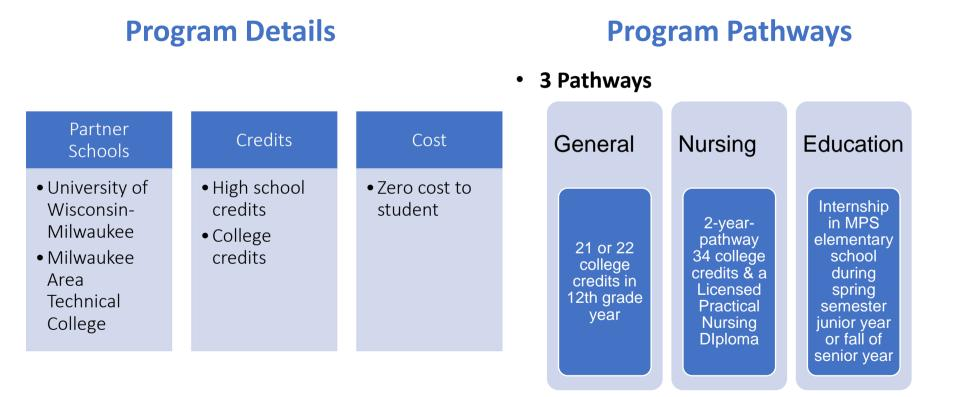
## Five Priorities for Success



## **Strategic Plan Driving Our Mission**



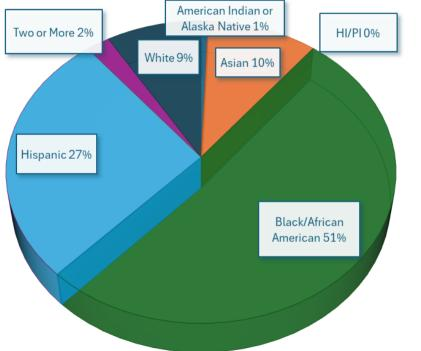
## **M-Cubed College Connections Program**



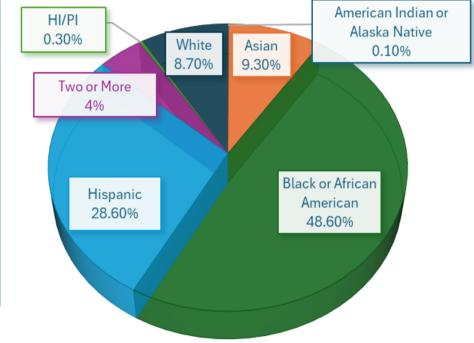
# **M-Cubed Demographics**

## M-Cubed Demographics

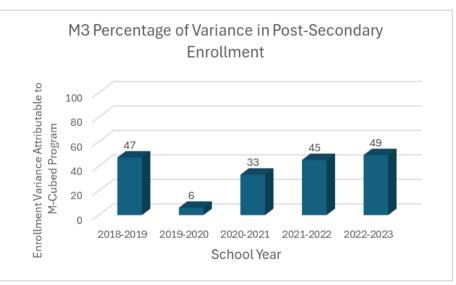
M-CUBED RACE/ETHNICITY



## • MPS Demographics MPS RACE/ETHNICITY



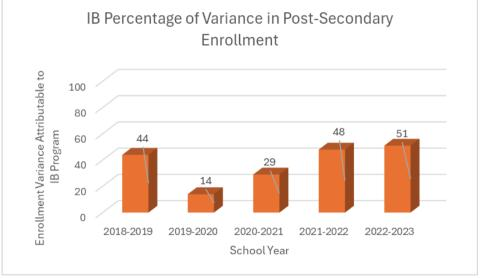
# **M-Cubed Post-Secondary Enrollment**



- M-Cubed participation is a significant predictor of postsecondary enrollment.
- Though M-Cubed participation was a significant predictor of postsecondary enrollment across the years, the effect size student exposure to the program changed (e.g. during the 2019-2020 school year).

# **Post-Secondary Enrollment Between Groups**

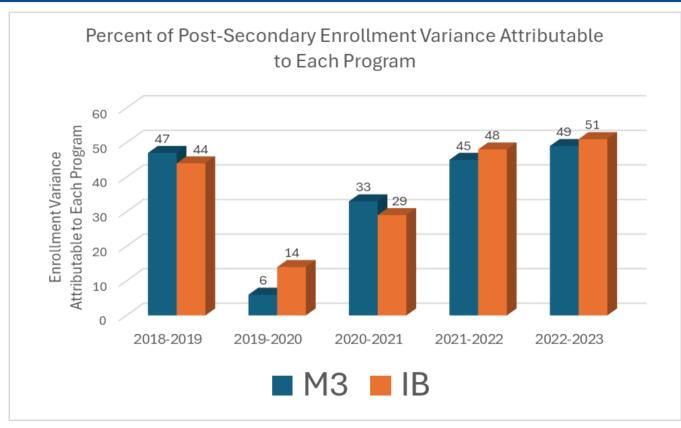
### **International Baccalaureate (IB)**



### **Advanced Placement (AP)**

 Findings related to AP course participation were not statistically significant as related to post-secondary enrollment.

## **Comparison of Variance Attributable to Post-Secondary Enrollment**



AP was not found to be a statistically significant predictor of post-secondary enrollment

## **GPA Prior to M-Cubed vs After**

|             | Freshman-Junior<br>Year<br>Students not<br>enrolled in M-<br>Cubed | Freshman-Junior<br>Year<br>Students<br>enrolled in M-<br>Cubed | Senior Year<br>Students not<br>enrolled in M-<br>Cubed | Senior Year<br>Students<br>enrolled in M-<br>Cubed |
|-------------|--|--|--|--|
| Average GPA | 2.2  | 2.7  | 2.4  | 3.4  |

The students not enrolled in M-Cubed include IB and AP students as well





# **Questions?**